



## Connecting to Epicor's Integrated Service Estimator (ISE) with Accounts that are Already Using the System

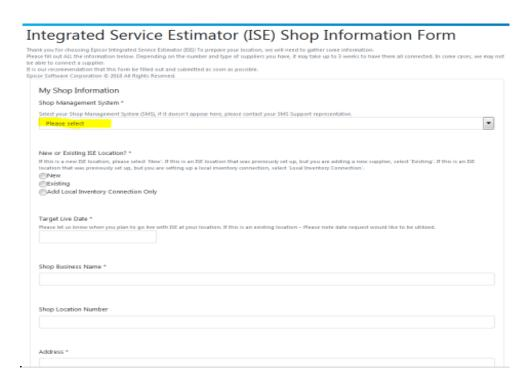
# Integrated Service Estimator<sup>TM</sup> (ISE) Procedure for Requesting a Supplier Connection

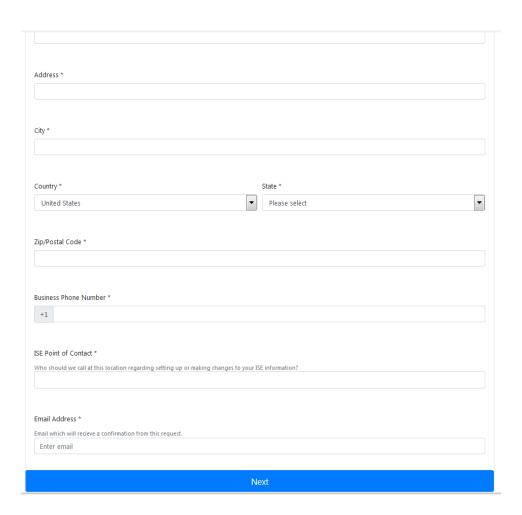
Please Note: Because ISE is sold directly to service chains, the shop location must approve all connection requests.

Adding Suppliers for Customer's Shop Management System that use ISE requires the following steps to be completed. This is supposed to be completed by the Customer / Shop, but you can put the request in for them. It will be require the customer / shop to approve the request. You can use the URL below to start the request.

#### http://epicorauto.net/ise-form

- 1. You must know the Specific Shop Management System the customer is using. Use the drop down box below and select the correct Shop Management System.
- 2. Fill out the required information below about the shop and be specific on the contact person and email address that will be required to approve the request



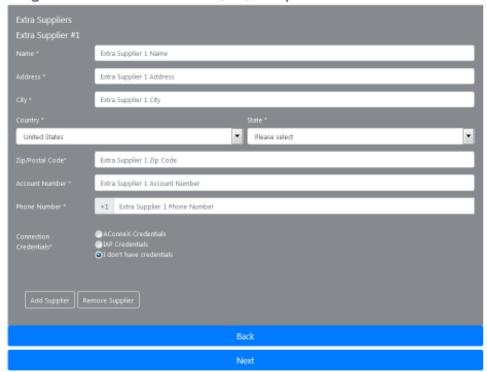


3. When all the information is entered you can click Next and it will take you to the screen to add a new supplier.



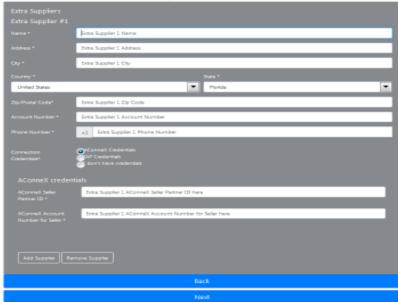
4. You would then enter all the information about the supplier.

### Integrated Service Estimator (ISE) Shop Information Form



5. Depending on the Connection Type that is select, you would then enter the required information using either AConneX or IAP Below is AConneX

Integrated Service Estimator (ISE) Shop Information Form



#### 6. Here is IAP

#### Integrated Service Estimator (ISE) Shop Information Form



7. It will then give an option for Local Inventory which you will need to ask your customer for the answer.



8. When you click next it will take you to a screen where you can add any additional information.

## Integrated Service Estimator (ISE) Shop Information Form

	444
Deale	
васк	
Next	
	Back Next

9. Click next and then you will see the Send Button.

## Integrated Service Estimator (ISE) Shop Information Form

Submit Information
Please ensure that all of your shop and supplier information has been entered correctly.  Use the 'Back' button as needed to go back and make a change. When everything is ready, click the 'Submit' button below.  Important: Once you click the Submit button you will not be able to make any other changes. If you have any questions, or need to add additional information at a later time, please contact us at ISE-implementation @spicor.com  Thank you again for choosing Epicor's Integrated Service Estimator. Epicor Software Corporation ©2018. All Rights Reserved.
Back
Send